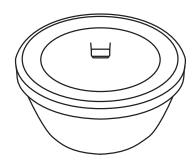


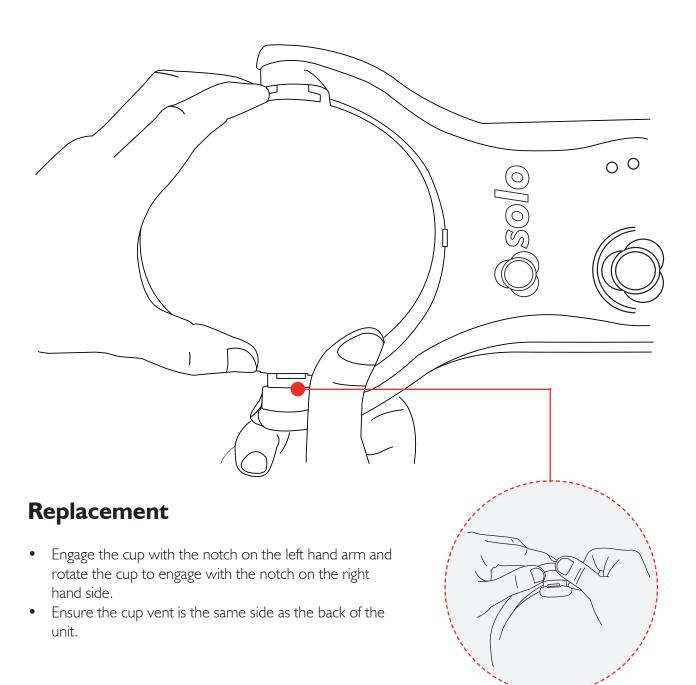
Clear Cup

Removal & Replacement



Removal

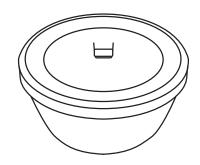
• Align the notch on the left hand side arm and disengage by squeezing the cup and gently pulling the arm outwards. Then rotate the cup to free it from the other arm.

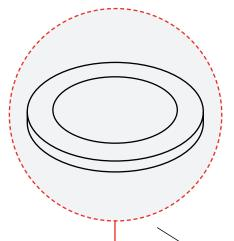




Membrane

Removal & Replacement



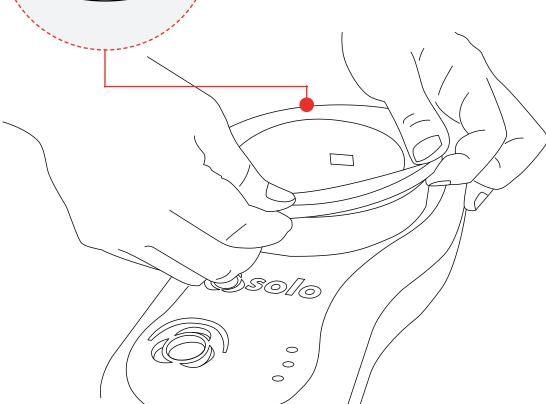


Removal

• Ease the membrane off the clear cup gently

Replacement

• Stretch the replacement membrane over the clear cup.



No Climb Products Ltd

Edison House 163 Dixons Hill Road Welham Green Hertfordshire AL9 7JE United Kingdom









